

Stock Code: 6228



Y2022 Investor Conference

2022/12/08

大綱



- Disclaimer
- Company Profile
- Organization Structure
- Major Products & Their Applications
- R&D Performance
- Year 2018 ~ 2021 Revenue Income Statement
- Year 2022 Q1 to Q3 Operation Performance
- Industry Status & Company Future Plan
- Q&A

Disclaimer



Except for historical information set forth herein, this presentation contains certain forwardlooking statements that are subject to risks and uncertainties that could cause actual results to differ materially from what may be expressed or implied by such statements. Investors shall assess the potential impact of uncertainties and conduct risk control.

Company Profile



1993 Established 2003 Listed on the Taiwan stock market

Headquarters: New Taipei City, Taiwan

US Subsidiary: Los Angeles

Chairman: Johnny Kao

CEO: Kevin Tseng

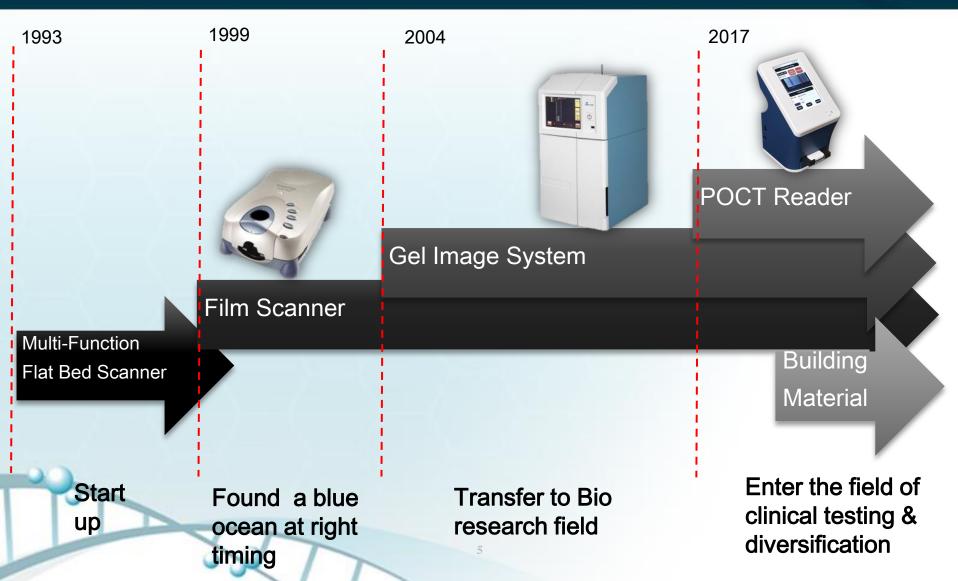
CFO: Carol Chen

Film Scanner
Gel Image System
POCT Reader



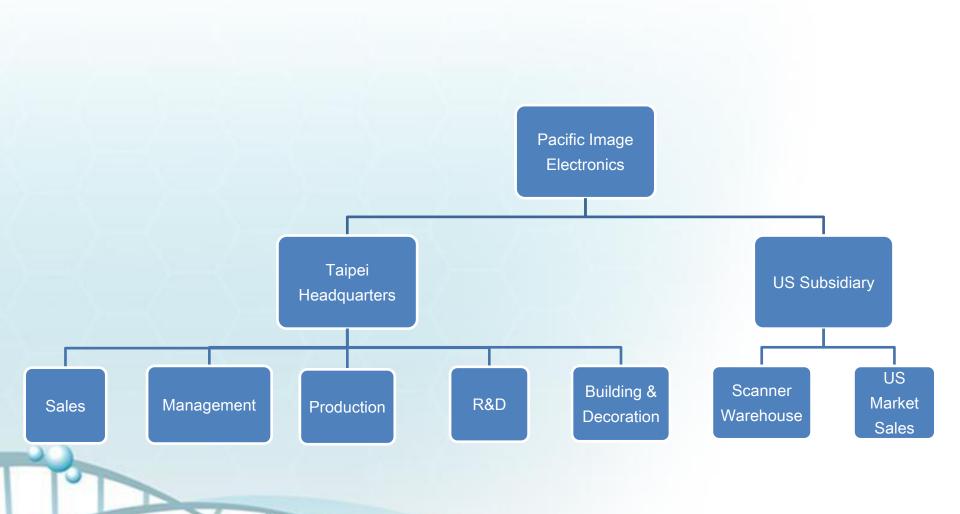
Company Milestone





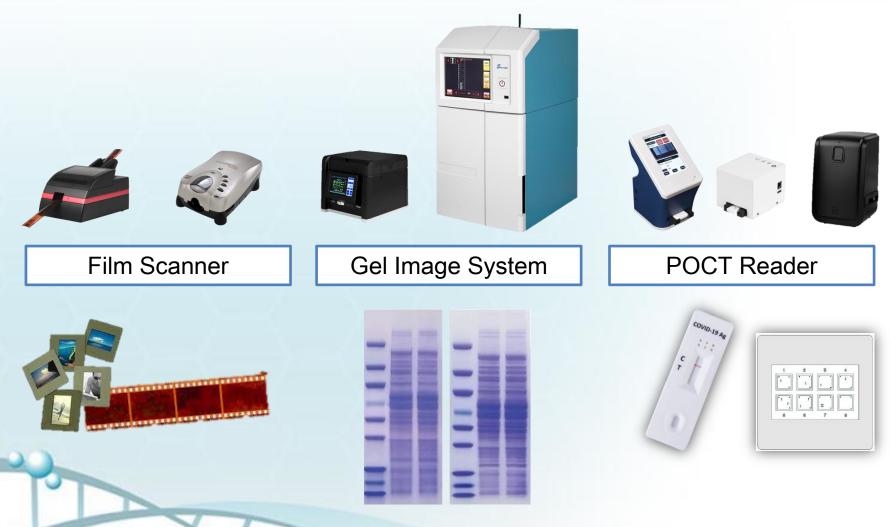
Organization Structure





Major Products & Applications





Film Scanner Products





PowerFilm



PrimeFilm XAs



PowerSlide X



PrimeFilm XEs



PrimeHisto XE



PrimeFilm 120 pro

Gel Image Systems





POCT Readers









RapidScan PC



RapidScan One



RapidScan ST5

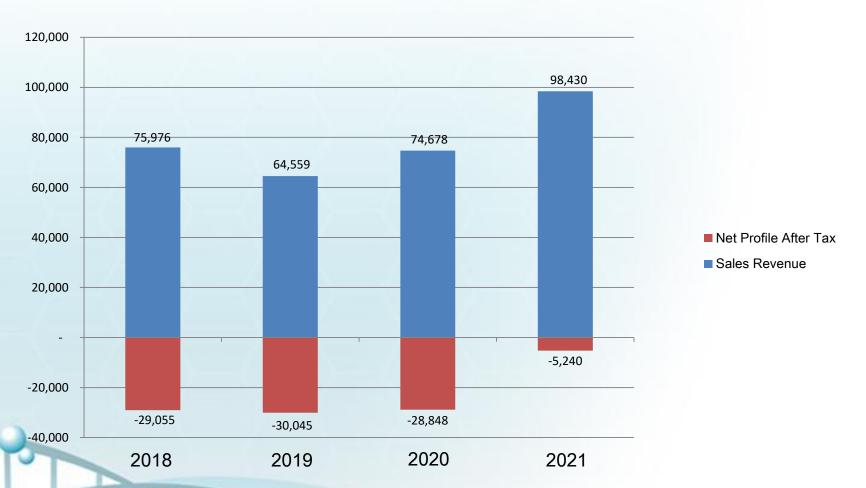


R&D Performance



- Film Scanner
 - Highest coverage solution for film
 - Optical resolution 5,000 dpi higher than competitors
- Gel Image System
 - Whole series cover from the mobile gel image system to the all in one (colorimetric/ fluorescence/ chemiluminescence) gel image system
- POCT Reader
 - Total solution from development tools to POCT readers

2018-2021 Operation Performance WWW.scanace.com



2022Q1-Q3 vs. 2021Q1-Q3 Consolidated Statement of Comprehensive Income



ITEM	Year-2022Q1-Q3	Year-2021Q1-Q3	Difference
Sales revenue	32,796	66,991	(34,195)
Cost of good sold	23,819	34,525	(10,706)
Gross profit	8,977	32,466	(23,489)
Operating expenses	32,729	38,919	(6,190)
Net (loss) profit from operations	(23,752)	(6,453)	(17,299)
Non-operating income and expenses	7,316	(2,445)	9,761
Loss before income tax	(16,436)	(8,898)	(7,538)
Tax expenses	(1,743)	(377)	(1,366)
Net (loss) profit after tax	(18,179)	(9,275)	(8,904)
Other comprehensive gains and losses	2,934	(416)	3,350
Total consolidated profit and loss	(15,245)	(9,691)	(5,554)
Earnings per share	(0.45)	(0.24)	(0.21)

2021 vs. 2020 Consolidated Statement of Comprehensive Income



ITEM	Year-2021	Year-2020	Difference
Sales revenue	98,430	74,678	23,752
Cost of good sold	47,041	55,873	(8,832)
Gross profit	51,389	18,805	32,584
Operating expenses	51,946	45,222	6,724
Net (loss) profit from operations	(557)	(26,417)	25,860
Non-operating income and expenses	(3,797)	(1,646)	(2,151)
Loss before income tax	(4,354)	(28,063)	23,709
Tax expenses	(886)	(785)	(101)
Net (loss) profit after tax	(5,240)	(28,848)	23,608
Other comprehensive gains and losses	(183)	(968)	785
Total consolidated profit and loss	(5,423)	(29,816)	24,393
Earnings per share	(0.13)	(0.85)	0.72

Sales-by Products



Product	2022 Q1-Q3	2021 Q1-Q3	Growth
Film Scanner	15,041	41,606	-63.8%
Gel Image System	14,213	19,557	-27.3%
POCT Reader	1,659	3,051	-45.6%
Construction Material	1,883	2,777	-32.2%
Total	32,796	66,991	-51.0%
Product	2021	2020	Growth
Film Scanner	62,306	45,382	37.3%
Gel Image System	23,184	20,858	11.2%
POCT Reader	3,984	7,471	-46.7%
Construction Material	8,956	967	826.2%
Total	98,430	74,678	31.8%

Sales-by Markets

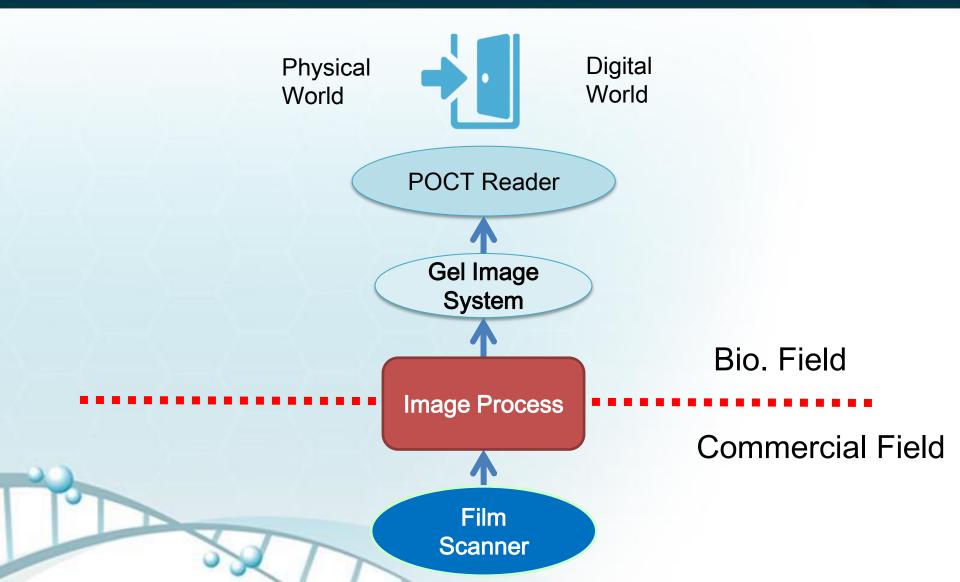


Market	2022 Q1-Q3	2021 Q1-Q3	Growth
Asia	14,474	22,405	-35.4%
N.America	8,572	34,657	-75.3%
Europe	9,750	9,929	-1.8%
Total	32,796	66,991	-51.0%

Market	2021	2020	Growth
Asia	31,069	26,356	17.9%
N.America	45,572	37,302	22.2%
Europe	21,789	11,020	97.7%
Total	98,430	74,678	31.8%

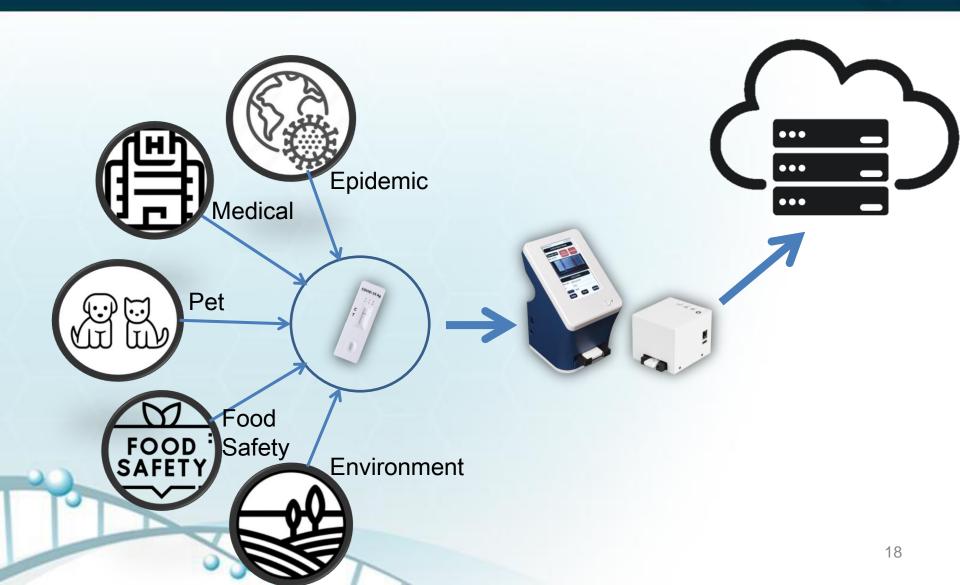
Core Competence





Now: Diagnosis Platform

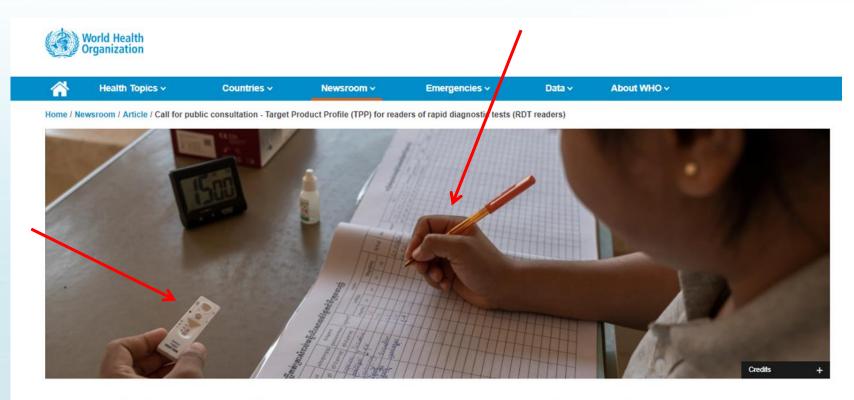




WHO: Consultation for POCT Reader



19



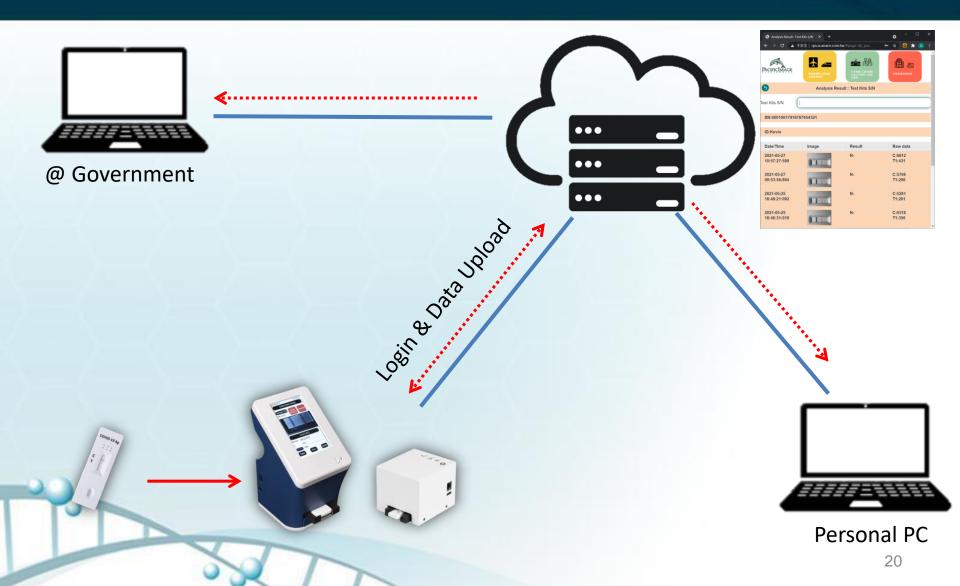
Call for public consultation -Target Product Profile (TPP) for readers of rapid diagnostic tests (RDT readers)



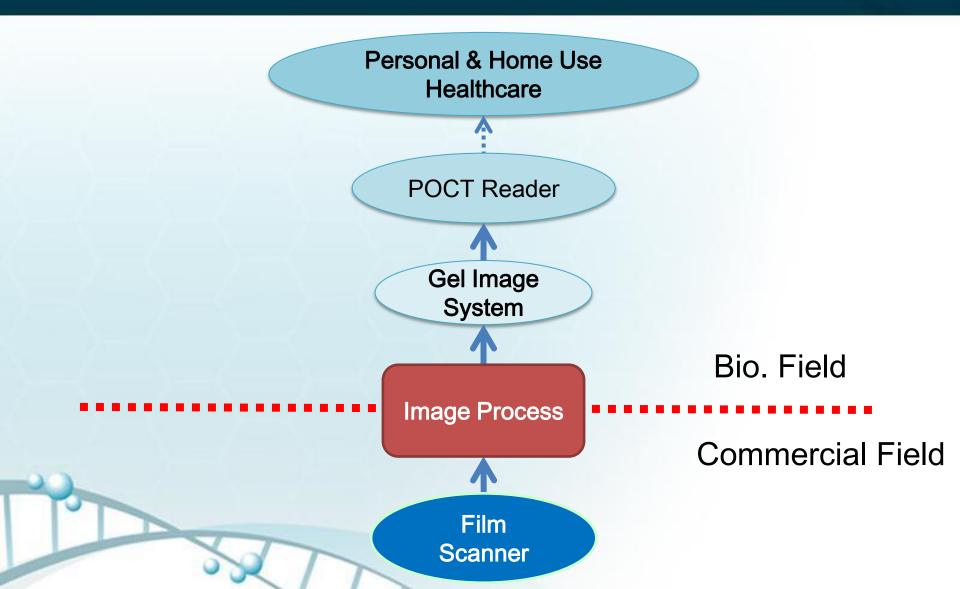
19 August 2022 | Call for consultation

Rapid Test Reporting System





Core Competence to Applications PACIFICINAGE WWW.scanace.com



Future: Personal & Home Use Healthcare





Customized Consumable

Personal Application

- Tracking
- Feedback

Cloud Service

